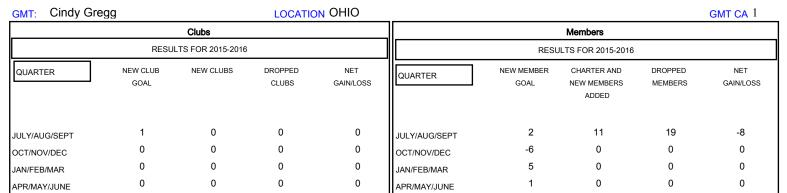
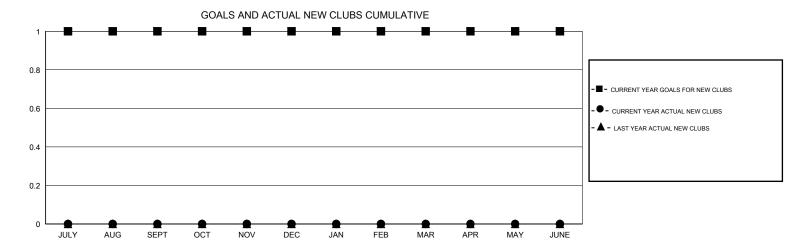


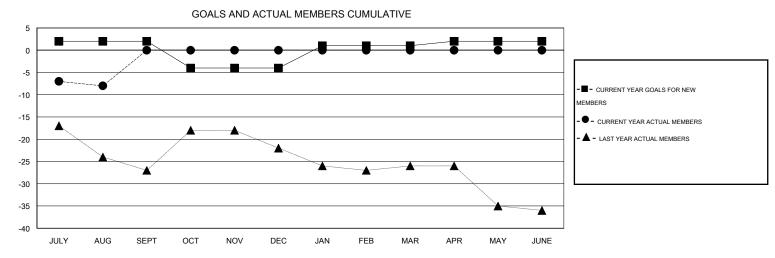
## MONTHLY MEMBERSHIP PROGRESS REPORT

District 13 H

Results as of: 8/31/2015







DROPPED CLUBS: 0		6 CLUBS OF 31 ADDED 1 OR MORE NEW MEMBERS	GENDER DISTRIBUTION  MALE 675 (82.52%)		
DROPPED MEMBERS			FEMALE	143 (17.48%)	
DECEASED	3	CLICK HERE FOR HEALTH ASSESSMENT DATA			440
CLUB CANCELLED	0		FAMILY UNIT MEMBERS		118
OTHER	16		HEAD OF HOUSEHOLD		57
TOTAL	19		NON-HEAD OF HOUSEHOLD		61